# **CASE REPORT**

Natto (fermented soybeans)-induced anaphylaxis in a surfer with the possibility of sensitization to poly(γ-glutamic acid) from cutaneous exposure to jellyfish sting: a case report

Ayami Shigeno<sup>1\*</sup>, Tsuyoshi Suzuki<sup>2</sup>, Masakazu Obayashi<sup>1</sup>, Kei Asada<sup>1</sup> and Satoru Matsushima<sup>1</sup>

# Abstract

**Background** We report a case of anaphylaxis induced by natto (fermented soybeans) allergy that occurred following dermal sensitization from a jellyfish sting.

**Case presentation** A 49-year-old male presented to the emergency room complaining of an acute onset of erythema with pruritis that appeared while he was surfing. Given that his heart rate dropped to ~40 bpm without a decline in blood pressure or oxygen saturation, we suspected anaphylaxis and administered 0.5 mg of adrenaline intramuscularly. Immediately after the muscular adrenaline injection, his heart rate recovered to ~60–70 bpm.

**Conclusions** The major allergen that induces natto allergy is poly(γ-glutamic acid) (PGA), which is present in its mucilage. Given that PGA is also produced by jellyfish tentacles, it can be inferred that the PGA sensitization occurred via dermal exposure to jellyfish PGA. This is an example of a food allergy induced by animal stings. As PGA is a high-molecular-weight polymer, natto allergy, despite being IgE-mediated, often presents with late-onset anaphylaxis, which typically develops half a day after digestion. PGA has a wide range of applications in pharmaceuticals, cosmetics, and foods. Patients may develop allergic symptoms and experience repeated anaphylaxis with no known cause. Therefore, it is important to obtain a detailed medical history and individually instruct patients suspected of being allergic to PGA to avoid PGA-containing products.


Keywords Natto, Allergy, Poly(y-glutamic acid), Jellyfish, Cutaneous exposure

<sup>1</sup>Department of Emergency and Critical Care Medicine, Chutoen General Medical Center, 1-1 Shobugaike Kakegawa Shizuoka, Shizuoka 436-8555, Japan <sup>2</sup>Department of Dermatology and Skin Oncology, Chutoen General Medical Center, Shizuoka, Japan

© The Author(s) 2024. **Open Access** This article is licensed under a Creative Commons Attribution 4.0 International License, which permits use, sharing, adaptation, distribution and reproduction in any medium or format, as long as you give appropriate credit to the original author(s) and the source, provide a link to the Creative Commons licence, and indicate if changes were made. The images or other third party material in this article are included in the article's Creative Commons licence, unless indicated otherwise in a credit line to the material. If material is not included in the article's Creative Commons licence and your intended use is not permitted by statutory regulation or exceeds the permitted use, you will need to obtain permission directly from the copyright holder. To view a copy of this licence, visit http://creativecommons.org/licenses/by/4.0/. The Creative Commons Public Domain Dedication waiver (http://creativecommons.org/publicdomain/zero/1.0/) applies to the data made available in this article, unless otherwise stated in a credit line to the data.



\*Correspondence: Ayami Shigeno shige.ava@gmail.com





**Open Access** 

# Background

Natto, a basic ingredient in Japanese food, is a fermented food made from soybeans fermented by Bacillus subtilis natto. Recently, it has been reported that natto (fermented soybeans) can cause a delayed, immediate-type allergy [1]. Although immediate-type allergies usually trigger symptoms within a few minutes to an hour after ingestion of the causative substance, symptoms of natto allergy occur several hours to half a day after ingestion, making it difficult to identify the causative substance from a regular medical interview [2]. A previous study has revealed that nearly 90% of patients diagnosed with natto allergy had a hobby in marine sports, and some kind of association was suspected [3]. The major causative allergen in natto that induces allergy is  $poly(\gamma$ glutamic acid) (PGA) contained in its mucilage. Given that jellyfish tentacles also produce PGA, dermal exposure to jellyfish PGA could induce PGA sensitization [4]. Natto allergy, stemming from jellyfish stings, is an important food allergy associated with animal stings. Surfers who venture into the ocean year-round must be aware of the possibility of dermal sensitization to PGA due to repeated jellyfish stings.

## **Case presentation**

A 49-year-old male without any substantial food or drug allergy history or other medical history presented to the emergency room (ER) with an acute onset of erythema and pruritus that appeared during surfing. He started surfing at 5 a.m. and noticed urticaria at approximately 6:30 a.m. He subsequently left the ocean and headed to work. After arriving at work, he developed respiratory distress at approximately 7 a.m. and called for emergency medical assistance. He arrived at our ER at approximately 8 a.m., and his vital signs were as follows: heart rate (HR), 95 bpm; blood pressure (BP), 124/79 mmHg; oxygen saturation (SpO<sub>2</sub>), 97% (ambient air); respiratory rate, 20 cycles/min; body temperature, 36.4°C; and Glasgow Coma Scale, E4V5M6. Multiple erythematous plaques with a tendency to merge were observed on extremities and trunk. These skin findings are consistent with those of urticaria. He complained of pruritic erythema and respiratory distress; however, no airway obstruction sounds were heard during auscultation. Approximately 10 min after arrival at the ER, he complained of nausea, and his HR dropped to ~40 bpm without any decrease in BP or oxygen saturation. We suspected anaphylaxis and administered 0.5 mg of adrenaline intramuscularly. Immediately after the intramuscular adrenaline injection, his HR recovered to approximately 60-70 bpm. A complete blood cell count, basic metabolic panel, and electrocardiogram were performed, and all results were within normal limits. The patient was diagnosed with allergy-associated anaphylaxis and was admitted to the emergency care unit for observation. Two hours after admission (4 h after onset), erythema persisted, and the patient also had nasal obstruction; therefore, an additional 0.5 mg of adrenaline was administered intramuscularly. Following gradual symptom improvement, the patient was discharged the following day.

An additional medical history interview was conducted, revealing that the patient had consumed natto (fermented soybeans) at dinner the previous night at approximately 6 p.m. Given that several previous case reports have indicated that surfing could be a risk factor for natto allergy and late-onset anaphylaxis, [3] we planned another hospitalization to perform natto and PGA prick tests. On day 8 after discharge from the first admission, the patient was readmitted for a prick test to reveal the association between natto and allergic reactions. Histamine, a control solution, natto bean (fermented soybean), natto mucilage, a mixture of natto bean and mucilage, and PGA (1 mg/1 mL) were applied to the inner forearm of the patient (Fig. 1), and a prick test was performed.

Fifteen minutes after initiating the prick test, histamine, natto mucilage, and PGA induced erythema and wheals (Fig. 2). The results of the skin prick test are shown in Table 1. The patient was discharged the following day without an anaphylactic reaction. He was diagnosed with PGA allergy, advised to avoid natto, and prescribed an EpiPen.

### **Discussion and conclusions**

Conventionally, it is considered that food allergy sensitization to orally ingested food antigens is established primarily via the enteric route [5]. In 2008, Lack et al. proposed the dual-allergen exposure hypothesis and discussed the importance of transcutaneous sensitization in food allergies [6]. Based on this hypothesis, tolerance can occur as a result of oral exposure to food, and allergic sensitization results from cutaneous exposure [6].

Considering a food allergy induced by animal bites, Commins et al. reported an allergy to mammalian red meat caused by tick bites [7]. In addition, Chung et al. reported a high incidence of cetuximab-induced anaphylaxis in certain regions of the United States [8]. Cetuximab is a monoclonal antibody that binds to the skin growth factor receptor and inhibits the function of the epidermal growth factor receptor. Chung et al. found that cetuximab-specific IgE reacts with the oligosaccharide galactose- $\alpha$ -1,3-galactose ( $\alpha$ -gal) [8]. Commins et al. revealed that  $\alpha$ -gal was also the cause of delayed anaphylaxis after ingestion of animal meat and further reported that the production of IgE antibodies toward  $\alpha$ -gal was associated with tick bites [9]. A positive correlation was detected between mammalian red meat-specific IgE levels and cetuximab-specific IgE levels. Given that tick

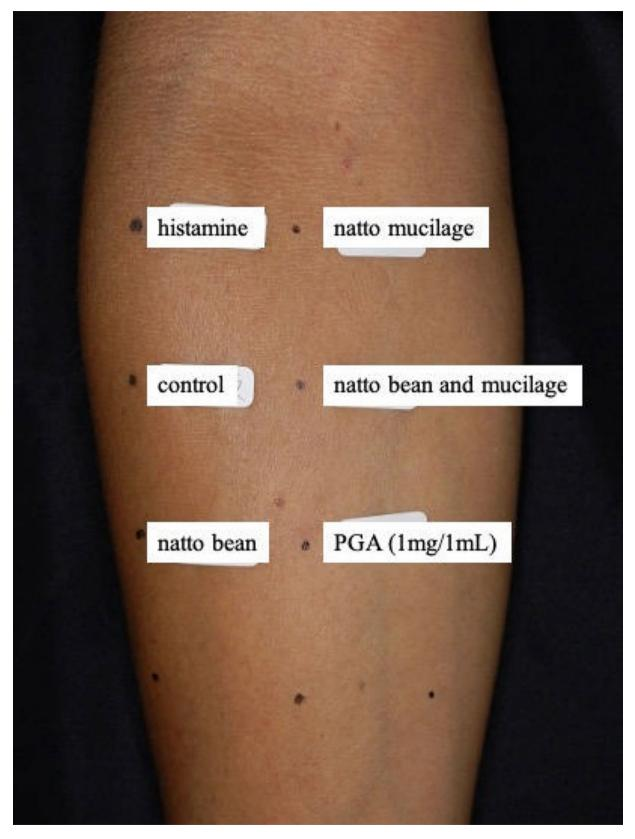


Fig. 1 The prick test (Histamine, a control solution, natto bean (fermented soybean), natto mucilage, a mixture of natto bean and mucilage, and PGA were applied to the inner forearm of the patient)

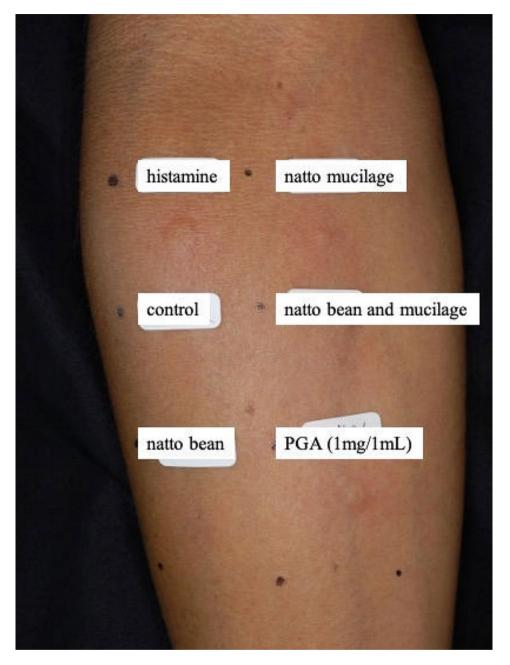


Fig. 2 Results of the prick test (Histamine, a control solution, natto bean (fermented soybean), natto mucilage, a mixture of natto bean and mucilage, and PGA)

Table 1	Results	of skin	prick test
---------	---------	---------	------------

	Erythema (mm)	Puffiness (mm)	
Histamine	15*15	9*8	
Control	-	-	
Natto Bean	-	-	
Natto Mucilage	7*8	5*4	
PGA	20*10	10*6	

saliva contains a variety of different proteins, its sensitization results in the production of IgE antibodies against oligosaccharide  $\alpha$ -gal found in mammalian red meat. This is a proposal for a new category of food allergies induced by animal stings [7, 8].

Although natto allergy is an IgE-mediated allergy, it often presents with late-onset anaphylaxis, developing approximately half a day after digestion. Natto causes delayed anaphylaxis because the natto allergen, PGA, is a high-molecular-weight polymer that is slowly absorbed as it gradually dissolves in the intestinal tract after ingestion [1, 2]. The major allergen in natto is PGA, a viscous component of natto that is utilized in a wide range of fields, including pharmaceuticals, cosmetics, and foods. Moreover, given that PGA is produced in jellyfish tentacles, the sensitization route of PGA is presumed to be transcutaneous exposure to jellyfish PGA at the time of a jellyfish sting [10]. Jellyfish, which are cnidarians, produce PGA in their tactile cells when the target touches their tentacles, and the osmotic pressure regulation effect causes the stinger to puncture the target [4, 11]. A previous study has shown that nearly 90% of patients with natto allergy have a history of marine sports [3]. Past reports have also highlighted that natto allergy is dose-dependent and that the onset of natto allergy is dependent on the amount of natto ingested [1, 12].

In the current case report, the patient ate natto for dinner at approximately 6 p.m. the day before surfing. He mentioned that he did not have a daily habit of eating natto and had consumed natto after a prolonged interval.

The patient surfed from approximately 5 a.m. the next morning and noticed urticaria all over his body at approximately 6:30 a.m. The patient had been surfing as a hobby for over 20 years since his youth and had been stung by jellyfish countless times in the past. He had never experienced any allergic symptoms after eating natto, and this was the first time he had been diagnosed with a natto allergy.

Natto allergy, stemming from jellyfish stings, is an important food allergy associated with animal stings. It is essential for surfers who enter the ocean year-round to be aware of the possibility of dermal sensitization to PGA due to repeated jellyfish stings. Therefore, surfers with repeated exposure to jellyfish in the ocean are considered to be at an increased risk of natto allergy [3, 13]. Patients can develop allergic symptoms and experience repeated anaphylaxis of no known cause. It is crucial to obtain a detailed medical history and individually instruct patients suspected of being allergic to PGA to avoid the use of PGA-containing products.

#### Abbreviations

- PGA poly(γ-glutamic acid)
- ER emergency room
- HR heart rate
- BP blood pressure

#### Acknowledgements

Not applicable.

#### Author contributions

A.S., M.O., K.A., S.M. substantially contributed to the study conceptualization. T.S. significantly contributed to the test procedure and data collection. A.S. substantially contributed to the manuscript drafting. All authors critically reviewed and revised the manuscript draft and approved the final version for submission.

#### Funding

Not applicable.

#### Data availability

Not applicable.

# Declarations

#### Ethics approval and consent to participate

This study was performed in accordance with the ethical standards as laid down in the 1964 Declaration of Helsinki and its later amendments or comparable ethical standards. This study was approved by internal review board of Chutoen General Medical Center. Written informed consent was obtained from all participants and from a parent and/or legal guardian.

#### **Consent for publication**

Written informed consent was obtained from the patient for publication of this study and accompanying images.

#### **Competing interests**

The authors declare no competing interests.

# Received: 31 October 2023 / Accepted: 15 March 2024 Published online: 18 March 2024

#### References

- Inomata N, Osuna H, Yanagimachi M, Ikezawa Z. Late-onset anaphylaxis to fermented soybeans: the first confirmation of food-induced, late-onset anaphylaxis by provocation test. Ann Allergy Asthma Immunol. 2005;94:402–6.
- Inomata N, Osuna H, Kawano K, Yamaguchi J, Yanagimachi M, Matsukura S, et al. Late-onset anaphylaxis after ingestion of Bacillus Subtilis-fermented soybeans (Natto): clinical review of 7 patients. Allergol Int. 2007;56:257–61.
- Inomata N, Miyakawa M, Aihara M. Surfing as a risk factor for sensitization to poly(γ-glutamic acid) in fermented soybeans, natto, allergy. Allergol Int. 2018;67:341–6.
- Weber J. Poly(gamma-glutamic acid)s are the major constituents of nematocysts in Hydra (Hydrozoa, Cnidaria). J Biol Chem. 1990;265:9664–9.
- Chinuki Y. Prognosis of adult food allergy caused by percutaneous sensitization. Arerugi. 2019;68:24–8.
- Lack G. Epidemiologic risks for food allergy. J Allergy Clin Immunol. 2008;121:1331–6.
- Commins SP, Platts-Mills TA. Tick bites and red meat allergy. Curr Opin Allergy Clin Immunol. 2013;13:354–9.
- Chung CH, Mirakhur B, Chan E, Le QT, Berlin J, Morse M, et al. Cetuximabinduced anaphylaxis and IgE specific for galactose-alpha-1,3-galactose. N Engl J Med. 2008;358:1109–17.
- Commins SP, Satinover SM, Hosen J, Mozena J, Borish L, Lewis BD, et al. Delayed anaphylaxis, angioedema, or urticaria after consumption of red meat in patients with IgE antibodies specific for galactose-alpha-1,3-galactose. J Allergy Clin Immunol. 2009;123:426–33.
- Hitomi K, Hiroe N, Ayako S, Aizumi A, Takeaki S, Tadao M. A case of fermented soybeans, natto, allergy potentially induced by jellyfish stings. Rinsho Hifuka. 2019;71:863–7.
- Inomata N, Chin K, Aihara M. Anaphylaxis caused by ingesting jellyfish in a subject with fermented soybean allergy: possibility of epicutaneous sensitization to poly-gamma-glutamic acid by jellyfish stings. J Dermatol. 2014;41:752–3.
- Inomata N, Osuna H, Ikezawa Z. Late-onset anaphylaxis to Bacillus nattofermented soybeans (natto). J Allergy Clin Immunol. 2004;113:998–1000.
- Nagakura T, Tanaka K, Horikawa S. A case of nattou (fermented-soybean)induced late-onset anaphylaxis following scuba diving. Arerugi. 2015;64:816–21.

# **Publisher's Note**

Springer Nature remains neutral with regard to jurisdictional claims in published maps and institutional affiliations.